

WRC924SC

90cm Stainless steel canopy hood with 720m3/h extraction, Hob2Hood, LED lighting, 3 fan speeds and touch controls.

RRP NZ \$1,249.00



Product Details

FEATURES			
Hob2Hood	Powerful 720m3/hr extraction rate	LED lighting	3 speed fan + Boost mode
Auto off timer	Dishwasher safe mesh filters	Clean filter indicator	
BENEFITS			
seamlessly with your in cooking smells and stea rangehood will automati	ogy, compatible rangehoods work duction cooktop to clear your kitchen of am. As you start cooking, the cally turn on then intuitively adjust the o match your cooking. How's that for		oowerful extraction rates ensuring your king odours, vapours and excess heat in
Low energy, long lasting LED With low energy use and a high illumination performance, long-lasting LED lights make it easy to keep an eye on your delicious cooking.		Easy clean touch control panel A flat touch control panel makes the most touched surface on your rangehood even easier to use	
micro-mesh filters can s dishwasher or hand was	nce, our easily removed aluminium simply be washed safely in your hed. Keep your rangehood looking great		

and performing well with next to no effort.

Specifications

PRODUCT PROFILE

Domestic warranty details (yrs)	2
Type of Rangehood	wall mounted canopy
Nominal width	900
Finish of Rangehood	stainless steel

MOTOR/FAN

Number of fans	1
Number of fans speeds	3
Auto off	Yes
Type of motor	centrifugal
Perimeter extraction	No
Maximum airflow M3/Hr	720
Noise level dB high	69
Noise level dB low	52

DIMENSIONS

898
454
150
4

CONTROLS

Control panel	electronic touch
Safety/ display indicators	automatic safety cut off,clean filter indicator
LED speed display	Yes
Hob2Hood function	Yes



WRC924SC

DIMENSIONS

Minimum installation height from cooking surface Gas (mm)	650
Minimum installation height from cooking surface Electric (mm)	600
Maximum canopy chimney height (mm)	1180
Flue cover depth (mm)	277
Flue cover width (mm)	253

FILTERS

Number of filters	3
Type of filter	multilayer aluminum micromesh filters
Dishwasher safe	Yes

LIGHTS

Number of lights	2
Wattage of light	5
Type of light	LED

DUCTING / RECIRCULATION

Ducting	optional accessory
Top or rear duct hole	top

SHIPPING

Shipping Weight (Kg)	18.23
Pack Dimensions Height (mm)	630



WRC924SC

DUCTING / RECIRCULATION

Recirculation option	Yes
Recirculation kit	optional accessory
Front recirculating option	No
Ducting accessory available	MCFB33
Type of filter	Charcoal
Filter	Optional
Number of optional filters required	two
Ducting diameter (mm)	150

SHIPPING

Pack Dimension Width (mm)	980	
Pack Dimension Depth (mm)	465	

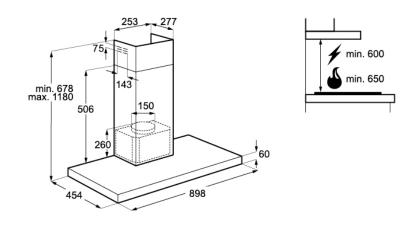


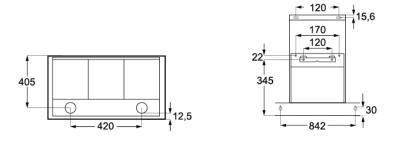
WRC924SC

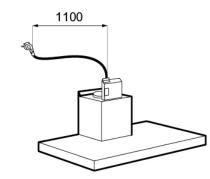
Dimensions

Canopy rangehood

WRC924SC







IMPORTANT

These dimensions are a guide only. All measurements are in millimetres (mm). For complete installation instructions, refer to the manual provided with product.



Terms and Conditions

IMPORTANT

This is a guide of product dimensions only. For complete installation instructions, refer to the manual provided with product.

PRODUCT INFORMATION

The descriptors and illustrations in this publication apply to the specific products and models described as at the date of issue. Under our policy of continuous productdevelopment, product specifications may change without notice. Prospective purchasers should therefore check with their retailer to ensure this publication correctly describes theproducts that are being offered for sale. All information supplied is to be used for general reference purposes only and is on the understanding that Electrolux Home Products PtyLtd (Australia) and Electrolux (NZ) Ltd (New Zealand) will not be liable for any loss, liability or damage of whatever kind arising as a result of reliance on such information. Colours ofproducts illustrated are as close as printing limitations allow. Electrolux will at all times comply with its obligations pursuant to law including Trade Practices (Australian Consumer Law) Act and Regulations.

WARRANTY

This warranty only applies to Appliances purchased and used in Australia or New Zealand and used in normal domestic applications and is in addition to (and does not exclude, restrict, or modify in any way) any non-excludable statutory warranties in Australia or New Zealand. All warranties are subject to the conditions set out in the warranty card accompanying the product when purchased.

ELECTROLUX HOME PRODUCTS AUSTRALIA

telephone: 1300 363 640 fax: 1800 350 067 email: customercare@electrolux.com.au web: www.electrolux.com.au

ELECTROLUX HOME PRODUCTS NEW ZEALAND telephone: 09 573 2230 fax: 09 573 2221 email: customercare@electrolux.co.nz web: www.electrolux.co.nz